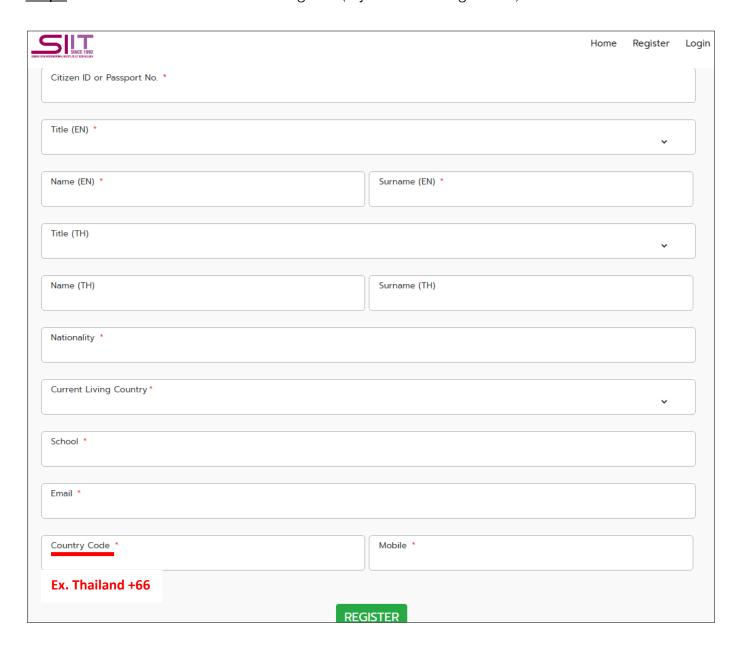
# How to Apply

#### Step1 Go to admissions.siit.tu.ac.th/

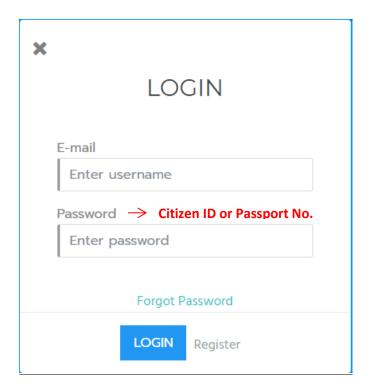


Step2 Click on 'Register' button (If you haven't registered) or Click on 'Login' (If you have registered)

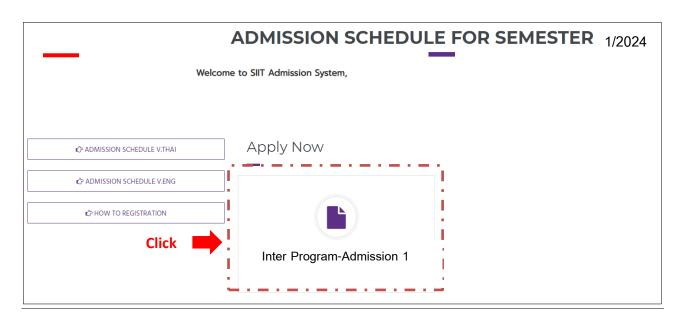
Step3 Fill in the data and then click Register (If you haven't registered)



## Step4 Log in

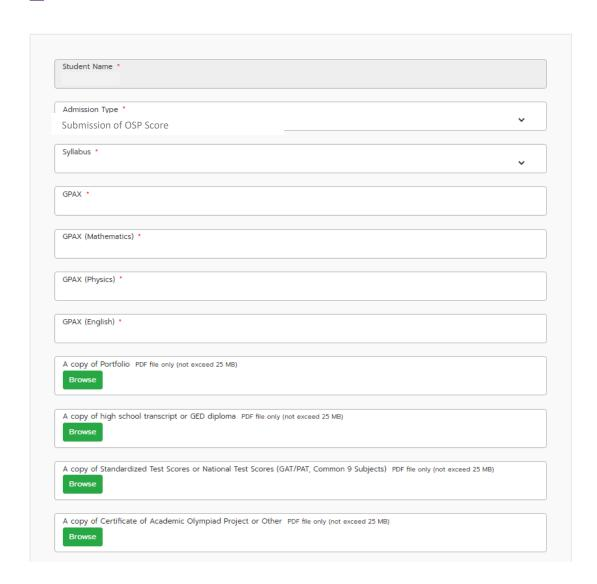


Step5 Choose Inter Program-Admission 1 to Apply



## Step6 Fill in the data and attach documents then click Apply

#### ROUND 2 OF 1/2024 : Inter Program-Admission 1



#### ROUND 2 OF 1/2024 : Inter Program-Admission 1

Admission Type \*
Submission of OSP Score

Syllabus \*

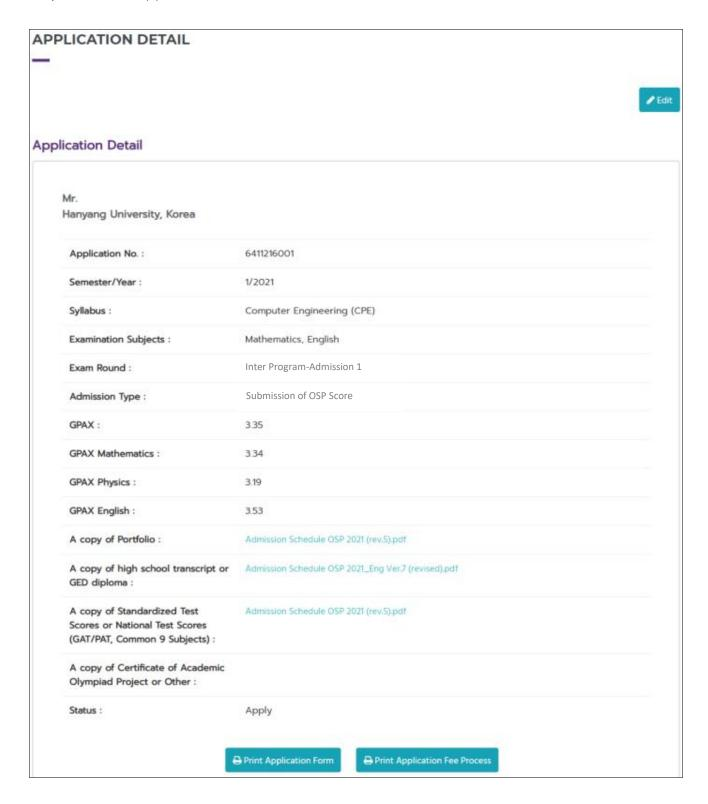
GPAX \*

A copy of Thai Citizen ID card (or passport in case you are not a Thai citizen) \*

A copy of high school transcript or high school diploma \* PDF file only (not exceed 25 MB)

Browse

### **Step7** Print the Application Form



## **Step8** Print the Application Fee Process



### **Step9** Check the Application Status

The application status will change to verified within 5 working days after payment

